

# Individual Report for Instructor Lototsky (39948-20141 : MATH-705 Seminar in Probability)

# **USC Student Course Evaluations - Spring 2014**

Project Audience 5 Responses Received 4 Response Ratio 80.0%

#### Subject Details

Name MATH-705 Seminar in Probability

39948-20141 Section

Course

Lecture Type

Course MATH Department

First Name Sergey Last Name Lototsky

Email lototsky@math.usc.edu

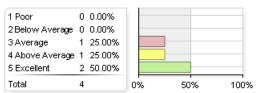
Creation Date Tue, May 20, 2014



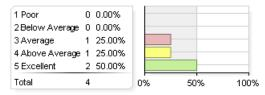
**Download PDF** 

#### How would you rate instructor Lototsky's effectiveness on the following items?


1. Clearly articulated course goals.



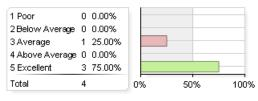
2. Organized course to achieve those goals.



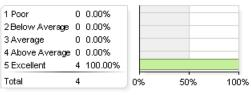
Statistics	Value
Mean	4.25
Median	4.50
Standard Deviation	+/-0.96




3. Carefully explained difficult concepts, methods, and subject matter.



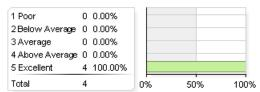
4. Encouraged students to participate in their learning
(e.g., through discussion, projects, study groups and
other appropriate activities).



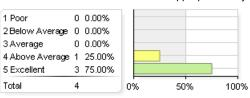
Statistics	Value
Mean	4.50
Median	5.00
Standard Deviation	+/-1.00



5. Was accessible to students (e.g., during office hours, before and after class, etc.).



6. Evaluated student work in fa	ir and appropriate ways.
---------------------------------	--------------------------

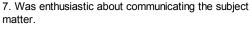


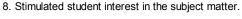
Statistics	Value
Mean	5.00
Median	5.00
Standard Deviation	+/-0.00

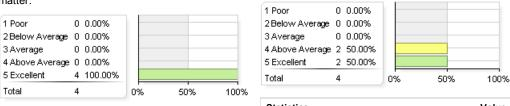
Statistics	Value	
Mean	4.75	
Median	5.00	
Standard Deviation	+/-0.50	

2 of 4 5/29/2014 11:55 AM

# How would you rate instructor Lototsky's effectiveness on the following items? (continued)





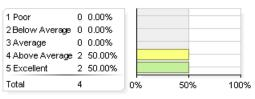


Statistics	Value
Mean	5.00
Median	5.00
Standard Deviation	+/-0.00



# 9. Presented subject matter in ways that were academically challenging.

# 10. Provided students a valuable learning experience.

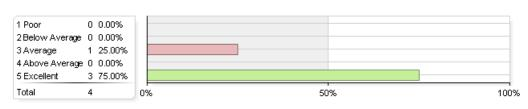


1 Poor	0	0.00%				
2 Below Average	0	0.00%				-
3 Average	1	25.00%				-
4 Above Average	0	0.00%				-
5 Excellent	3	75.00%				
Total	4		0%	50	%	100%

Statistics	Value
Mean	4.50
Median	4.50
Standard Deviation	+/-0.58

Statistics	Value
Mean	4.50
Median	5.00
Standard Deviation	+/-1.00


#### Overall, how would you rate instructor Lototsky?



S	tatistics	Value
M	lean	4.50
M	ledian	5.00
S	tandard Deviation	+/-1.00

#### Overall, how would you rate this course?

Individual Report for Instructor Lototsky (39948-20141 : MATH-705 Seminar in Probability)



Statistics	Value
Mean	4.50
Median	5.00
Standard Deviation	+/-1.00

#### What were instructor Lototsky's main strengths?

Comment
---------

3 of 4 5/29/2014 11:55 AM

Prof. Lototsky maintained a very intellectually active environment conducive to learning and explorations. He was at all times very approachable and professional, patient with students and helpful in many ways.

Very open to interesting problems

### How might instructor Lototsky improve his or her teaching effectiveness?

Comment

Run the class based more on instructor's idea

4 of 4 5/29/2014 11:55 AM