

Individual Report for Instructor Lototsky (39806-20153 : MATH-705 Seminar in Probability (39806))

USC Student Course Evaluations - Fall 2015

Project Audience 6 Responses Received 3 Response Ratio 50.0%

Creation Date Tue, Jan 05, 2016



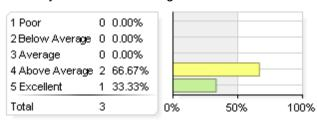
Individual Report for Instructor Lototsky (39806-20153 : MATH-705 Seminar in Probability (39806))

1/6/2016 3:49 PM

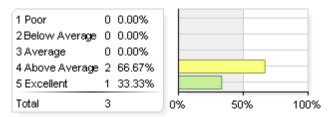
-2-

How would you rate the instructor's effectiveness on the following items?

1. Clearly articulated course goals.



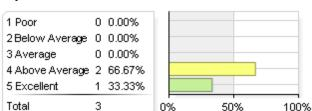
2. Organized course to achieve those goals.



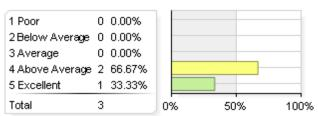
Statistics	Value
Response Count	3
Mean	4.33
Median	4.00
Mode	4
Standard Deviation	+/-0.58
Population Standard Deviation	+/-0.47
Standard Error (base on SD)	+/-0.33
Standard Error (base on PSD)	+/-0.27

Statistics Value Response Count 3 Mean 4.33 Median 4.00 Mode 4 +/-0.58 Standard Deviation Population Standard Deviation +/-0.47 Standard Error (base on SD) +/-0.33 Standard Error (base on PSD) +/-0.27

3. Carefully explained difficult concepts, methods, and subject matter.



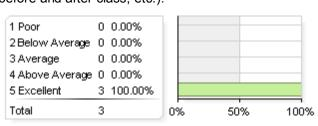
4. Encouraged students to participate in their learning (e.g., through discussion, projects, study groups and other appropriate activities).

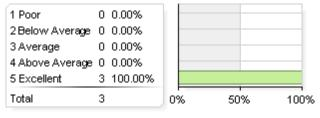


Statistics	Value
Response Count	3
Mean	4.33
Median	4.00
Mode	4
Standard Deviation	+/-0.58
Population Standard Deviation	+/-0.47
Standard Error (base on SD)	+/-0.33
Standard Error (base on PSD)	+/-0.27

Statistics	Value
Response Count	3
Mean	4.33
Median	4.00
Mode	4
Standard Deviation	+/-0.58
Population Standard Deviation	+/-0.47
Standard Error (base on SD)	+/-0.33
Standard Error (base on PSD)	+/-0.27


5. Was accessible to students (e.g., during office hours, 6. Evaluated student work in fair and appropriate ways. before and after class, etc.).






		Statistics	Value
Statistics Val	lue	Response Count	3

1/6/2016 3:49 PM 2 of 4





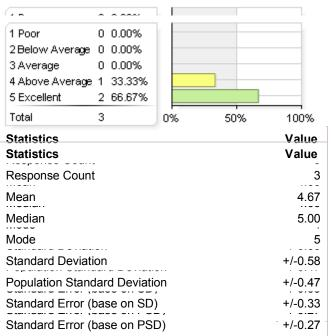
How would you rate the instructor's effectiveness on the following items? (continued)

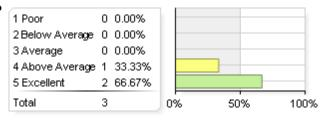
9. Presented subject matter in ways that were

10. Provided students a valuable learning experience.

3 of 4 1/6/2016 3:49 PM

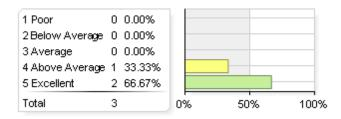
ଡିବର୍ଣ୍ଟେଶୀର୍ଜ୍ଧା ବ୍ୟବ୍ୟ ବ୍ୟବ୍ୟ you rate this instructor?





Statistics	Value
Response Count	3
Mean	4.67
Median	5.00
Mode	5
Standard Deviation	+/-0.58
Population Standard Deviation	+/-0.47
Standard Error (base on SD)	+/-0.33
Standard Error (base on PSD)	+/-0.27

Overall, how would you rate this course?



Statistics	Value
Response Count	3
Mean	4.67
Median	5.00
Mode	5
Standard Deviation	+/-0.58
Population Standard Deviation	+/-0.47
Standard Error (base on SD)	+/-0.33
Standard Error (base on PSD)	+/-0.27

What were this instructor's main strengths?

Comment

Good, insightful questions and comments. Gave really helpful feedback on everyone's topic and speech.

4 of 4 1/6/2016 3:49 PM