ORIGINAL ARTICLE

Association mapping reveals novel serpentine adaptation gene clusters in a population of symbiotic *Mesorhizobium*

Stephanie S Porter¹, Peter L Chang^{2,3}, Christopher A Conow², Joseph P Dunham² and Maren L Friesen⁴

¹School of Biological Sciences, Washington State University, Vancouver, WA, USA; ²Section of Molecular and Computational Biology, Department of Biological Sciences, University of Southern California, Los Angeles, CA, USA; ³Department of Plant Pathology and Nematology, University of California, Davis, CA, USA and ⁴Department of Plant Biology, Michigan State University, East Lansing, MI, USA

The genetic variants that underlie microbial environmental adaptation are key components of models of microbial diversification. Characterizing adaptive variants and the pangenomic context in which they evolve remains a frontier in understanding how microbial diversity is generated. The genomics of rhizobium adaptation to contrasting soil environments is ecologically and agriculturally important because these bacteria are responsible for half of all current biologically fixed nitrogen, yet they live the majority of their lives in soil. Our study uses whole-genome sequencing to describe the pangenome of a focal clade of wild mesorhizobia that show contrasting levels of nickel adaptation despite high relatedness (99.8% identity at 16S). We observe ecotypic specialization within an otherwise genomically cohesive population, rather than finding distinct specialized bacterial lineages in contrasting soil types. This finding supports recent reports that heterogeneous environments impose selection that maintains differentiation only at a small fraction of the genome. Our work further uses a genome-wide association study to propose candidate genes for nickel adaptation. Several candidates show homology to genetic systems involved in nickel tolerance and one cluster of candidates correlates perfectly with soil origin, which validates our approach of ascribing genomic variation to adaptive divergence.

The ISME Journal (2017) 11, 248-262; doi:10.1038/ismej.2016.88; published online 15 July 2016

Introduction

A central challenge in microbial evolutionary ecology is identifying genomic variation responsible for environmental adaptation. Local adaptation results when environment-specific selection is stronger than migration and builds local reservoirs of genetic diversity within a population's biogeographic structure (Martiny et al., 2006; Reno et al., 2009; Hanson et al., 2012; Cordero et al., 2012b; Cordero and Polz, 2014; Shapiro and Polz, 2014). Current models of microbial diversification require selection for habitat-specific adaptive variants leading to the formation of stable genomic clusters, that is, 'ecotypes' (Konstantinidis and Tiedje, 2005; reviewed in Polz et al., 2013; Shapiro and Polz, 2014). In genomewide sweeps, environmental selection causes clonal expansion of the first genome that acquires an adaptive variant (Cohan, 2002; Shapiro and Polz, 2014). Sweeps initially lower diversity, which is replenished by subsequent mutations (Shapiro and Polz, 2014). In contrast, gene-specific sweeps occur when recombination across habitats erodes genomewide linkage with environment-specific adaptive variants (Cordero et al., 2012b; Shapiro et al., 2012; Polz et al., 2013; Shapiro and Polz, 2014; Rosen et al., 2015). Empirical genomic data supporting these different paths to microbial ecotypic diversification are relatively sparse (Polz et al., 2013; Cordero and Polz, 2014; Shapiro and Polz, 2014). Thus, characterizing adaptive variants and their genomic context remains a key frontier (Shapiro *et al.*, 2009; Zaneveld et al., 2011).

A transformative insight from high-throughput bacterial population genome sequencing (Stapley *et al.*, 2010; Zaneveld *et al.*, 2011) is that closely related strains share a core genome but that each has a suite of varying accessory (flexible) genes (Reno *et al.*, 2009; Polz *et al.*, 2013); collectively these make up the pangenome (Kettler *et al.*, 2007; Lapierre and Gogarten, 2009; Reno *et al.*, 2009; Denef *et al.*, 2010a). If genome-

Correspondence: ML Friesen, Department of Plant Biology, Michigan State University, 612 Wilson Rd, East Lansing, MI 48824, USA.

E-mail: mfriesen@msu.edu

Received 3 January 2016; revised 23 May 2016; accepted 25 May 2016; published online 15 July 2016

wide linkage is low, variation in the core and accessory genomes may have distinct biogeographical patterns. For example, the core genomes of Rhizobium leguminosarum (Kumar et al., 2015) and Vibrio cholerae (Boucher et al., 2011) are globally well-mixed, while the accessory genome is ecologically differentiated. The core genome encodes basic functions necessary for the common niche of the sampled isolates (Lapierre and Gogarten, 2009; Polz et al., 2013). Adaptation via the core genome could be constrained by slow rates of nucleotide substitution or genome-wide selective sweeps (Gevers et al., 2005; Cohan and Perry, 2007). However, adaptive alleles within the core genome demonstrate that recombination can act rapidly enough for gene-level sweeps to occur in response to temperature and latitude (terrestrial fungus Neospora; Ellison et al. (2011)), and substrate particle size (marine Vibrio bacteria; Shapiro et al. (2012)). The accessory genome, with its shifting complement of genes that can be lost or gained via horizontal transfer (Polz et al., 2013), is considered the primary reservoir of microbial adaptive variation, as well as containing transient, non-adaptive genes (Kuo and Ochman, 2009; Lapierre and Gogarten, 2009; Andam and Gogarten, 2011; Smillie et al., 2011). Adaptive accessory genes have been identified for phosphorus availability (marine Prochlorococcus and Pelagibacter; Coleman and Chisholm (2010)) and successional context (acid mine drainage *Leptospirillum* bacteria; Denef et al. (2010a)). An environment-specific horizontally transmitted accessory gene pool can connect otherwise unrelated strains (reviewed in Polz et al., 2013).

Recent work presented a collection of locally adapted wild *Mesorhizobium* strains across naturally nickel-enriched serpentine soils paired with nearby low-nickel soils (Porter and Rice, 2013). Rhizobia are an accessible population because they disperse through soil between generations of symbiotic association with their host plant (here, Acmispon wrangelianus) and are readily culturable in the laboratory (Sprent, 2007; Oldroyd et al., 2009). Heavy metal enrichment and unusual ionic ratios in both natural serpentine soils (Brady *et al.*, 2005; Turner et al., 2010) and anthropogenic mine spoils (McNeilly, 1968) can drive local adaptation in plants. While rhizobia are often sensitive to heavy metals (Giller et al., 2009), these Mesorhizobium exhibit local adaptation to nickel in culture: strains originating from high-nickel serpentine soil had higher fitness under high-nickel levels than strains originating from low-nickel non-serpentine soil, and strains originating from non-serpentine soil had higher fitness in low-nickel media than strains from serpentine (Porter and Rice, 2013).

We use whole-genome sequencing to describe the pan-genome of a focal clade of mesorhizobia that show contrasting levels of nickel adaptation. We describe how spatial distance and soil type structure the core and accessory genomes. Using a genome**Pangenomic perspective on microbial adaptive variation** SS Porter *et al*

wide association study, we identify genomic variants that are statistically associated with strain growth in nickel-containing medium and compare these with known heavy metal resistance mechanisms (Sa-Pereira *et al.*, 2009; Mengoni *et al.*, 2010). We ask whether adaptive variants (i) reside in the core or accessory genome, (ii) are clustered and (iii) are shared with distantly related lineages.

Materials and methods

Mesorhizobium strains with varying responses to nickel were isolated from field-collected A. wrange*lianus* root nodules by Porter and Rice (2013) (Figure 1) from serpentine soil, which is naturally enriched in toxic levels of nickel (3.1-86.5 mg Ni kg⁻¹), and from spatially adjacent nonserpentine soils containing lower levels of nickel $(0.8-6.85 \text{ mg Ni} \text{ kg}^{-1})$ at each of three Californian reserves (Figure 1). We selected 38 strains from a focal 16S subclade (99.8% identity over 1340 bp) present in both soil types and all three reserves that exhibit adaptation to soil nickel, as well as 9 strains that captured the diversity of sympatric Mesorhizobium clades (Figure 1a). Within the focal clade, serpentine strain fitness is higher than nonserpentine strain fitness under high nickel $(F_{1,34} = 78.4, P < 0.0001;$ Figure 1c), while serpentine and non-serpentine strain fitness is similar under low nickel (Figure 1). Supplementary Information 1 contains additional details regarding methods.

DNA extraction and genomic library construction followed Dunham and Friesen (2013). Libraries were sequenced in a paired 76 bp format on an Illumina GAIIx (San Diega, CA, USA). Draft genomes were assembled with the A5 pipeline (Tritt *et al.*, 2012). Genes were annotated using a two-stage procedure. First, draft genomes were searched for 'reference' genes homologous to 7272 protein-coding sequences in the complete Mesorhizobium huakuii bv. loti MAFF303099 genome (BLASTX alignment with >80% overlap, *E*-value <1E-20, and protein sequence identity >50%). Next, we identified '*de novo*' genes in the wild strains that were absent in *M. huakuii bv. loti*. Regions of the draft assemblies that did not contain reference genes were aligned using BLASTX to the nonredundant GenBank CDS translations+PDB+Swiss-Prot +PIR+PRF (nr) database using the same BLASTX parameters. Orthology among *de novo* genes was determined using reciprocal BLAST (Supplementary Information 1). Annotation was conducted with Blast2GO v.2.3.5 (Conesa et al., 2005) and UniProt (UniProt Consortium, 2015).

'Core' genes are present in all strains for a given subset (focal clade: 38 strains; full wild set: 47 strains; full set with references: 53 strains). 'Accessory' genes are absent from one or more strain in each subset. Delineation of core and accessory was calculated for each of the three subsets. For genes in the core genome across all 53 strains, we performed

Pangenomic perspective on microbial adaptive variation SS Porter et al

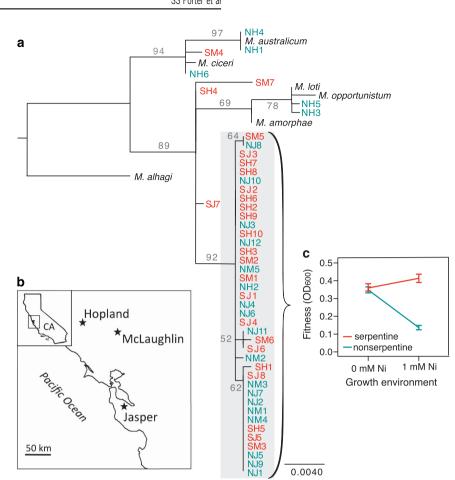


Figure 1 Differential nickel adaptation in wild *Mesorhizobium*. (a) Phylogenetic tree based on 16S Sanger sequence data, with bootstrap values (teal: serpentine; red: non-serpentine soil of origin; gray background: focal clade). (b) Collection sites in California (CA) (star: a reserve where adjacent serpentine and non-serpentine soils were sampled). (c) Growth data for strains from the focal clade in the presence and absence of nickel in liquid media (OD₆₀₀: optical density at 600 nm).

multiple sequence alignments to identify singlenucleotide polymorphisms (SNPs) (ClustalW; Larkin *et al.*, 2007). Simulation verified the efficacy of our methods in identifying accessory genes (Supplementary Figure S1).

To compare core and accessory genomes, we calculated GO enrichment tests (R Bioconductor package 'GOstats'; Falcon and Gentleman (2007)) and rates of non-synonymous (Ka) to synonymous (Ks) substitution (KaKs Calculator; Zhang *et al.*, 2006). Strain relatedness was assessed using core genome allelic variation and accessory gene pre-sence/absence. We used a population-based perspective allowing horizontal gene transfer implemented by NeighborNet (SplitsTree v4.12.8; Huson, 1998, 2005).

To analyze biogeographic patterns we used 'adonis' in the R package 'vegan' (Dixon, 2003) with bootstrapping. To infer population structure and probabilistically assign individuals to populations, we ran STRUCTURE v2.3.2.1 (Pritchard *et al.*, 2000) on each of 10 replicate SNP subsets sampled every 25 SNPs. We used delta K with K ranging from 1 to 8 (Evanno *et al.*, 2005).

We conducted genome-wide association mapping (Friesen and von Wettberg, 2010) of growth in the presence of nickel for (i) gene content in the accessory genome, and (ii) SNPs in the core genome, excluding singletons and regressing out STRUC-TURE effects (see Supplementary Information 1). Significance of the Wilcoxon test was assessed using Bonferroni correction and false discovery rates (FDR) (Hochberg and Benjamini, 1990). Candidates were further annotated using TrEMBL and Swiss-Prot. We examined draft genome contigs containing FDR<0.10 candidates to assess clustering of candidate genes. A cluster was defined as a region on a single contig with at least four tandem candidate genes, and expanded to include nearby candidate genes until no candidate gene was found for 10 kb on either end.

We tested whether candidate accessory genes are shared with lineages that are more phylogenetically distant from the focal clade than expected by chance. For each accessory gene, we identified the lineage bearing the closest homolog in Genbank and calculated the distance between this bacteria and the focal clade at 16S. We compared the distribution of

250

distances for candidate vs non-candidate accessory genes using a KS test.

Results

Population pan-genomics

We characterized the pan-genome of 47 strains of wild symbiotic *Mesorhizobium* isolates collected across replicated serpentine and non-serpentine Californian soils (Figure 1). Draft genomes ranged in size from 5.75 to 7.79 Mbp (median 6.61 Mbp; Supplementary Table S1). Assemblies used from 95% to 98% of filtered reads for a median coverage of $70 \times (42-130 \times)$. The number of genes identified in each draft genome ranged between 5454 and 6725, with a median of 6078. Draft genomes had a median of 56.5 contigs (21–273) and median N50 of 358 kbp (129–911 kbp).

Across our 47 wild strains, genes tended to be rare or ubiquitous (Figure 2a). Across our 47 wild strains and 6 fully sequenced relatives, 27 802 genes are present in at least one strain with 2059 core genes in all 53 strains (Figure 2b). Wild Californian strains have a pan-genome containing 20 582 genes and a core genome of 2874 genes, while our focal clade has a pan-genome of 13 049 genes and a core genome of 4308 genes (Figure 2b). Within the core genome of the complete set of 53 strains, there were 1 106 970 segregating SNPs called in all strains; 212 192 of these varied within the focal clade and were used for phenotype associations.

Core and accessory genomes exhibit contrasting patterns of functional enrichment and molecular evolution. Compared with the core genome, accessory genes show the strongest enrichment for molecular function. nucleotide the binding (GO:0003676: all strains P = 4.42E-10; wild strains P=8.51E-13), and the biological process, DNA metabolism (GO:0006259: all strains P=1.45E-36; wild strains P = 2.36E-49). The accessory genome is also strongly enriched in DNA recombination (GO:0006310: all strains P=1.37E-35; wild strains P = 2.69 E- 50), with all but one gene annotated with this term located in the accessory genome (all strains 528/529 genes; wild strains 430/431 genes). Finally, the accessory genome is enriched in cellular compartment terms related to the cell membrane, including membrane (GO:0016020: all strains P=1.42E-23; wild strains P=6.08E-20), intrinsic to membrane (GO:0031224: all strains P=7.43E-10; wild strains P=1.64E-05) and membrane part (GO:0044425: all strains P=8.33E-09; wild strains P=5.24E-05) (Supplementary Table S2).

Compared with the core genome, the accessory genome showed elevated rates of protein sequence evolution relative to genome sequence change, reflected in the ratio of non-synonymous to synonymous substitutions (Wilcoxon rank sum test on log10 values: W=4 337 428, P<2.2E-16; Figure 2c).

Using NeighborNet, the core genome of the focal clade of 38 strains is divergent from six fully sequenced *Mesorhizobium* strains as well as the remaining 9 wild strains (Figure 3). NeighborNet trees show more reticulation in the gene content network than the SNP network (Figure 3). However, SNPs in the core genome and variation in the accessory genome show congruent topologies (Figure 3). Furthermore, both core and accessory genome variation show that the focal clade subnet is approximately a star with little deep structure and no strong signal of soil type or reserve (Figure 3).

STRUCTURE and the delta K method demarcate two clusters within the 47 wild strains, with the focal clade distinct from the more distantly related strains. Within the focal clade, there is weak genomic structuring among collection locations and soil types. STRUCTURE analysis revealed two subgroups within the focal clade core genome (Supplementary Figure S2 and Supplementary Table S3). Divergence within the focal clade is not split cleanly by soil type or geographic separation: averaged over multiple STRUCTURE runs, the minority STRUCTURE subgroup contains five fully assigned strains from serpentine soil from Jasper Ridge and Hopland and one 92.8% assigned strain from non-serpentine soil from Jasper Ridge. Other strains contained 0.011–38.0% of the minority cluster (Supplementary Figure S2). Nonparametric analysis of variance revealed that a significant but relatively small amount of genetic variation is explained by reserve (a proxy for geographic distance) and soil type (Supplementary Figure S3). This analysis also revealed that soil type explains more of the variance in the accessory genome than in

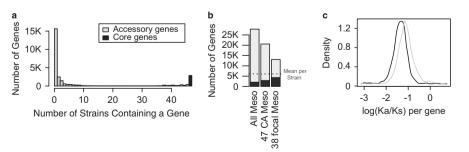


Figure 2 Core and accessory genome compartments of wild *Mesorhizobium* are distinct. (a) Distribution of genes across strains. (b) Pangenome size for different groups of strains. (c) Distribution of non-synonymous to synonymous substitution ratio (log10 Ka/Ks) for core and accessory genes.

Figure 3 NeighborNet diagrams of strain relatedness indicate the focal clade is genomically cohesive. (a) Relatedness based on SNPs in the core genome; scale bar indicates SNP divergence, scaled by the number of SNPs per bp of aligned core genome. (b) Relatedness based on variation in accessory gene content; scale bar indicates divergence of accessory gene presence/absence. Zoomed region depicts the focal clade (teal: serpentine soil origin; red: non-serpentine soil origin). Strains fully assigned to the minority STRUCTURE subgroup within the focal clade are underlined. Non-focal clades are color-coded for ease of comparison.

the core genome, whereas reserve does not (see 95% confidence intervals; Supplementary Figure S3).

Adaptive variants

The presence or absence of 202 accessory genes was associated with a strain's growth phenotype in nickel-enriched media at the 10% FDR significance level (Figure 4 and Supplementary Table S4; 33 genes significant after Bonferroni correction). In contrast, there were no accessory genes associated with growth in the low-nickel media, even at the 20% FDR level.

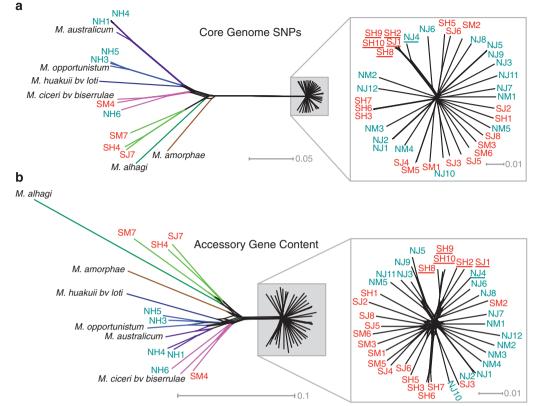
At the stringent Bonferroni-corrected threshold, several nickel-associated accessory genes are predicted to have functional roles in metal tolerance according to homology-based annotation (Table 1, bolded; Table 2). Candidates that share homology with proteins with functional validation in the literature include a putative high-affinity nickel transporter, a chromate ion transporter, a metal cation efflux system protein, a manganese and iron superoxide dismutase protein, and an opine dehydrogenase (Table 2). At 10% FDR significance, four additional candidate accessory genes have compelling annotations: a cobalt–zinc–cadmium resistance protein, a nickel import ATP-binding protein, an ABC-type dipeptide/oligopeptide/nickel transport system and a nickel–cobalt–cadmium resistance protein (Table 2).

In the core genome, 199 biallelic SNPs associate with growth in nickel-enriched media at 10% FDR significance (Table 1, Figure 4 and Supplementary Table S5). The single Bonferroni-significant SNP is located in a gene annotated as succinoglycan transport protein exoP (Table 2). No SNP candidates reside in genes homologous to proteins with functions related to nickel.

Candidates from the accessory and core genomes do not fully co-segregate across strains (Figure 5). We identified seven clusters with at least 10 candidate genes, with 3 of these occurring only in serpentineorigin strains. These three clusters span a total of ~131 Kbp and contain 97 of the 202 candidates with 10% FDR significance. The largest cluster (Cluster A) spans 86 Kbp and contains 77 candidate genes, including 32/33 Bonferroni-significant candidates, all 13 of the candidates that assort perfectly by soil type, and all candidates with supporting evidence for metal tolerance in the literature (Table 2), except for GI:13475426 (Supplementary Table S6). We determined that the 13 candidates that assort perfectly by soil type are within an ~ 30 Kbp region in Cluster A (Figure 6a). However, their gene order

SS Porter et al

Pangenomic perspective on microbial adaptive variation



252

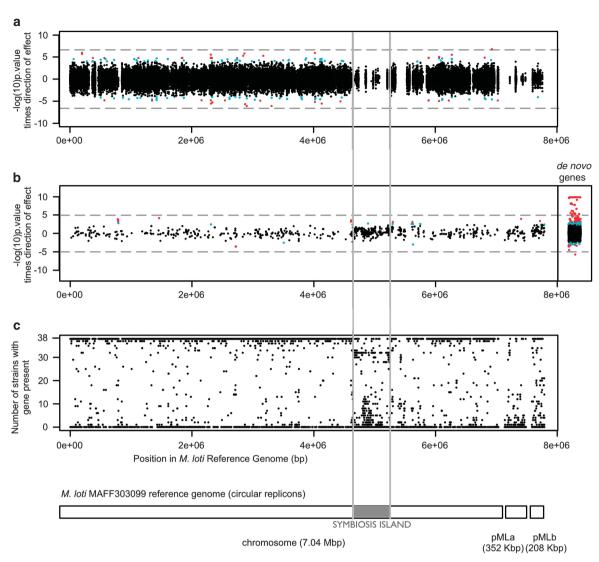


Figure 4 Loci associated with nickel adaptation do not cluster positionally relative to the reference *Mesorhizobium huakuii bv. loti* genome. Significance of genome-wide association study association of genes with nickel tolerance, corrected for weak genetic structure, in (a) the core genome and (b) the accessory genome (black points: genes not significant; cyan points: 10% FDR significant; red points: 5% FDR significant; dashed gray line, Bonferroni significance level; *de novo* genes are present in the wild strains but absent in the *M. huakuii bv. loti* reference). (c) Prevalence of each reference *M. huakuii bv. loti* gene across the wild focal population, shown by the number of wild strains containing each gene (solid gray line: location of the symbiosis island in the reference *M. huakuii bv. loti* genome). Physical positions of loci in (a–c) correspond to the positions of homologous regions in the *M. huakuii bv. loti* reference genome diagram; *de novo* genes in (b) are plotted with jitter because positional information is lacking for them.

and contig position is variable among strains due to non-candidate gene indels, local duplications and transversions (Figure 6a). Two other clusters span a region of 30 Kbp (Cluster B) and 15 Kbp (Cluster C) and include 10 and 11 candidate genes, respectively (Figures 6b and c). Clusters B and C are always found on different contigs, and each is carried by six serpentine strains, with four strains containing both clusters. Clusters B and C have conserved gene content and order, and each contains genes primarily from the de novo assembly, with only one reference gene each; many of the genes in these clusters are annotated as conjugal transfer proteins or transposases (Supplementary Table S6). Groups of reference genes, within and flanking the ends of each cluster, were not consistently co-located in the *M. huakuii bv. loti* reference genome. This could be due to structural divergence between the focal population and the reference, or to a complex process of integration of horizontally acquired material into the genome, and precludes the identification of putative cluster insertion sites.

In the focal clade, nickel-adaptation candidates from the accessory genome are shared with lineages that are more phylogenetically distant to the focal clade than expected. This pattern was strongest for nickel-adaptation candidates at 1% FDR—of these 43 genes, 33 were found in bacterial lineages with existing 16S sequence data. On average, this set was 3.3% more divergent in terms of 16S base pair
 Table 1
 Candidate genetic variants associated with nickel adaptation include variants functionally implicated in heavy metal tolerance (in bold)

Variant	q-value	Ni phenotype effect	Frequ	iency	Gene	Annotation
		-))	S	N		
SNP	0.024	0.22	1.00	0.59	GI:13476964	Succinoglycan transport protein exoP (non-synonymous, L/F)
Gene	5.13E-08	0.28	1.00	0.00	denovo003242	CBS domain-containing protein
	5.13E-08	0.28	1.00	0.00	denovo003246	Family transcriptional regulator
	5.13E-08	0.28	1.00	0.00	denovo003256	Membrane protein
	5.13E-08	0.28	1.00	0.00	denovo003257	Major facilitator transporter; H+ antiporter protein
	5.13E-08	0.28	1.00	0.00	denovo003258	Cation diffusion facilitator family transporter
	5.13E-08	0.28	1.00	0.00	denovo003265	Opine dehydrogenase
	5.13E-08	0.28	1.00	0.00	denovo003268	Peroxidase-related enzyme
	5.13E-08	0.28	1.00	0.00	denovo003270	ABC-type polar amino acid transport ATPase component
	5.13E-08	0.28	1.00	0.00	denovo003273	Amino acid ABC permease 3-tm his glu gln arg opine family
	8.17E-08	0.28	0.95	0.00	denovo003272	Amino acid ABC permease 3-tm his glu gln arg opine family
	2.14E-07	0.27	0.95	0.00	denovo003267	Flavoprotein involved in K+ transport
	4.32E-06	0.26	0.81	0.00	denovo003240	Recombinase
	1.38E-04	0.24	0.86	0.00	denovo003271	Periplasmic component of AA-type transporter signal transduction system
	1.58E-04	0.24	0.90	0.00	denovo003269	ABC-type polar amino acid transport ATPase component
	4.50E-04	0.22	0.95	0.41	denovo000014	High-affinity nickel-transporter
	5.85E-04	0.23	0.81	0.00	denovo003250	Manganese and iron superoxide dismutase
	7.96E-04	0.24	0.62	0.00	denovo003455	Aminophosphonate oxidoreductase; hydrolase; FAD dependent oxidoreductase
	9.69E-04	0.22	0.76	0.00	denovo003248	Chromate ion transporter family

The q-values indicate significance values for loci in an FDR-controlled association test on residual trait values corrected for weak genetic structure. Values remain significant after Bonferroni correction. Fifteen unannotated candidates are omitted. Positive Ni phenotype effect^a values indicate that a variant is associated with nickel tolerance rather than sensitivity. Frequency of the variant is given for strains from serpentine (S) and non-serpentine (N) soils. Annotations are based upon Blast2Go. Polymorphism type is parenthetically indicated for the SNP candidate. ^aNi phenotype effect is the mean growth (OD600) in Ni-enriched media of strains with the reference variant minus that of strains lacking the variant.

similarity (0.033 average nucleotide identity) from *M. huakuii bv. loti* than lineages sharing the closest homologs to non-candidate accessory genes (Wilcoxon test P=0.023; Figure 5c). This result also held for the 5% FDR set of genes (62/87 genes with 16S distance, Wilcoxon difference 0.006, P=0.034) and the pattern was marginally significant for the FDR 10% genes (128/202 genes with 16S distance, Wilcoxon difference 0.0029, P=0.076).

Discussion

Understanding rhizobial adaptation to soil environments is important because symbiotic rhizobia are responsible for half of all current biologically fixed nitrogen (Gruber and Galloway, 2008) yet live the majority of their lives in soil. Genomic analysis of a population of wild *Mesorhizobium* from California shows that adaptive differentiation across contrasting soil nickel levels occurs within an otherwise cohesive genome and gives insight into the biogeography of the pan-genome, the identity of adaptive genomic variants and the process of environmental adaptation in bacteria.

Genomic context of environmental adaptation

The focal *Mesorhizobium* clade in this study is a genomically cohesive population that is widely

dispersed across habitat boundaries yet harbors ecotypic variation for adaptation to high-nickel soils. Phylogenomic analysis of this population (99.8% 16S similarity) yields a star-like topology for both variation in the core and accessory genomes, with relatively long terminal branches that reflect strainspecific mutations similar to those observed in other rhizobial populations (Bailly et al., 2011; Kumar et al., 2015). STRUCTURE analysis further supports this population's distinctness from other sympatric strains. The lack of phylogenetic structure within the focal population is consistent with recombination homogenizing the core and accessory genomes among soil types and across hundreds of kilometers. A similar pangenomic pattern was observed in early stages of habitat-based ecotypic differentiation in a wild population of marine Vibrio cyclitrophicus (Shapiro et al., 2012), and Ensifer meliloti rhizobia display similar homogenizing levels of recombination across host species and thousands of kilometers (Epstein et al., 2012).

Bacterial pan-genomes typically consist of distinct core and accessory genome compartments and our *Mesorhizobium* draft genome sequences recapitulate this pattern. Our assemblies appear to capture the vast majority of genomic content despite not being fully closed, because they are similar in size to related closed genomes and a high fraction of raw reads are used in the assembly (95–98%).

GI:13476964 Bonf.				ident.	AA pos.	match length	Validation
(JNIC)	I	Succinoglycan transport protein exoP (<i>Mesorhizobium loti</i>)	Succinoglycan biosynthesis transport protein ExoP (Ensifier meliloti)	24	43	670	(Gad 1990; Harrison et al., 2004; Jones
denovo003258 Bonf.	Cation diffusion facilitator family transporter	Probable Co/Zn/Cd cation efflux system protein (<i>Rhizobium etli</i>)	Probable cation efflux system pro- tein Rv2025c encoding a deduced CDF-family metal exporter (<i>Myco-</i>	52	67	308	<i>et al.</i> , 2006) (Campbell <i>et al.</i> ,2007; Cubillas <i>et al.</i> , 2013)
denovo003265 Bonf.	Opine dehydrogenase	Opine dehydrogenase (<i>Mesorhi-</i> zobium metallidurans)	option of the program	28	48	348	(Dairi and Asano, 1995; Asano <i>et al.</i> ,
denovo000014 Bonf.	High-affinity Ni transporter	High-affinity Ni transporter (Sinorhizobium medicae)	Ni/Co efflux system RcnA, encoding a membrane-bound polypeptide conferring increased Ni and Co	23	38	256	$\begin{array}{c} 1989 \\ \text{(Rodrigue et al.,} \\ 2005; \text{Koch et al.,} \\ 2006; \text{Iwig et al.,} \\ note \\ note \end{array}$
denovo003250 Bonf.	Mn and Fe superoxide dismutase	Mn and Fe superoxide dismutase (Burkholderia xenovorans)	Superoxide dismutase [Fe] protein ChrC (<i>Cupriavidus metallidurans</i>), part of a mechanism that destroys toxic superoxide anion radicals due	64	75	194	(Juhnke <i>et al</i> ., 2002)
denovo003248 Bonf.	Cr ion transporter family	Cr ion transporter (CHR) family	Cr transport protein chrA1 (Cupria-	25	45	362	(Nies <i>et al.</i> , 1990; Inclusion $\frac{1}{2}$
denovo000013 10% FDR	Co–Zn–Cd resistance protein	Probable Co/Zn/Cd cation efflux system protein (<i>Rhizobium etli</i>)	Probable cation efflux system pro- tein Rv2025c encoding a deduced CDF-family metal exporter (<i>Myco-</i>	69	82	79	(Campbell <i>et al.</i> , 2002) (Campbell <i>et al.</i> , 2007; Cubillas <i>et al.</i> , 2013)
denovo003135 10% FDR	Oligopeptide dipeptide ABC ATPase subunit	Ni import ATP-binding protein NikD, putative (<i>Methylophaga</i> thiooxedans)	Oligopeptide transport ATP-binding protein YkfD (Bacillus subtilis)	51	68	297	(Han <i>et al.</i> , 2011)
denovo003284 10% FDR	Ni transporter permease	Ni transporter subunit membrane component of ABC superfamily (Mesorhizobium metallidurans)	Ni transport system permease pro- tein NikC (<i>Escherichia coli</i>), translo- cates nickel through the bacterial	37	60	249	(Navarro <i>et al.</i> , 1993)
denovo003460 10% FDR	Glutathione import ATP-binding protein; oligopeptide dipeptide ABC ATPase subunit; dipeptide ABC transporter ATP-binding	ABC-type dipeptide/oligopep- tide/Ni transport system (<i>Methy-</i> <i>lophaga aminisulfidivorans</i>)	Putative peptide import ATP- binding protein BMEII0864 (Brucella melitensis)	47	63	311	(Han <i>et al.</i> , 2011)
GI:13475426 10% FDR		Ni–Co–Cd resistance protein (<i>Mesorhizobium loti</i>)	Ni-Co-Cd resistance protein NccN (Alcaligenes xylosoxydans); affects metal specificity, Ni resistance, may be involved in Ni transport	38	56	110	(Schneidt and Schlegel, 1994)

Table 2 Genes associated with nickel adaptation phenotypes in wild mesorhizobia that have supporting evidence in the literature

Pangenomic perspective on microbial adaptive variation SS Porter *et al*

255

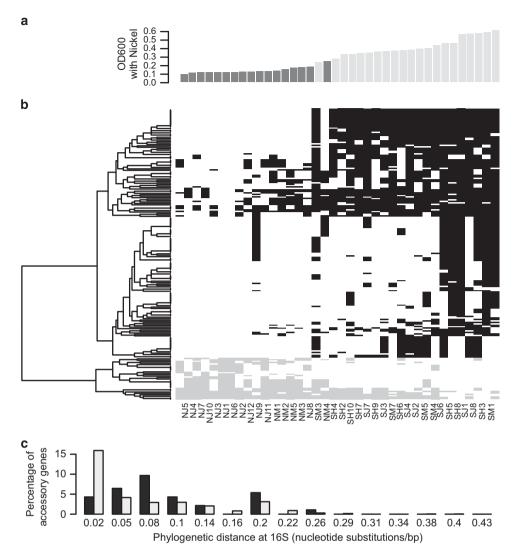


Figure 5 Candidate loci from the accessory genome do not strictly co-segregate and tend to be shared with lineages that are relatively distantly related to *Mesorhizobium*. (a) Growth of each focal population strain in media containing 1 mm nickel (dark gray: non-serpentine origin; light gray: serpentine origin). Strain identity is indicated in corresponding column of (b). (b) Pattern of co-segregation of accessory gene nickel adaptation candidates (10% FDR set) across the 38 strains in the focal population (black: candidates associated with increased growth in nickel; gray: candidates associated with decreased growth in nickel). Genes are ordered based on co-segregation as indicated in the dendrogram. (c) Phylogenetic distance at 16S between focal clade mesorhizobia and the bacterial lineage with the closest homolog to each accessory gene (dark gray: FDR 1% accessory gene candidates; light gray: all accessory genes with a match for which we could extract 16S information).

Contrasting patterns of functional enrichment and molecular evolution in core vs accessory Mesorhizo*bium* genomic compartments demonstrate that they experience different evolutionary processes. The accessory genome is strongly enriched in genes related to DNA recombination and metabolism, and many appear to reside in the symbiosis island region. These characteristics accord with the concept that horizontally transferred genes occur at sites of recombination (Karberg et al., 2011) and that intrapopulation gene content variation results largely from phage, plasmid and transposon movement (Denef et al., 2010b). The accessory genome is also enriched for cell membrane cellular compartment GO terms, similar to findings from studies of biotic drivers of rapidly evolving cell-surface molecules,

The ISME Journal

membrane-spanning transporters and cell membrane modifiers, which play key roles in microbial biotic interactions (Kettler et al., 2007; Cordero et al., 2012a; Polz et al., 2013). Biotic selection, environmental selection, or mutational bias could underlie the elevated rates of protein sequence evolution relative to genome sequence change that we observe in the accessory genome; although most core and accessory genomes have a negative log ratio of nonsynonymous to synonymous substitution which suggests primarily purifying selection, as observed in *Ensifer* rhizobia (Epstein *et al.*, 2014). Higher network reticulation for the accessory genome compared with the core genome is consistent with a pattern of horizontal exchange of accessory genes among lineages (Polz et al., 2013). However, at

256

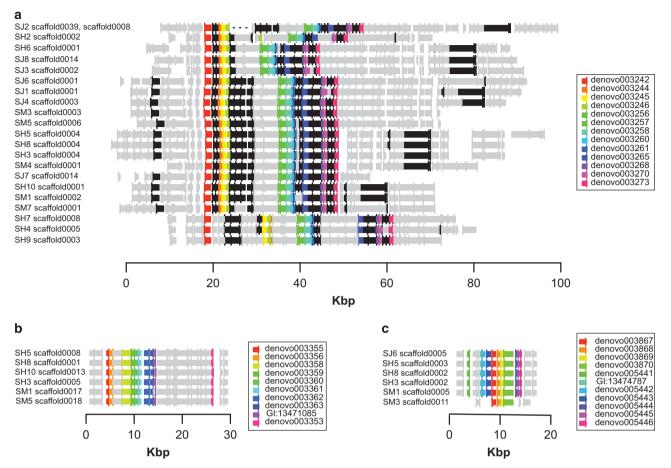


Figure 6 Clusters of candidate nickel adaptation genes. (a) Cluster A, found in all serpentine-origin strains, contains 32 Bonferronisignificant genes (black), 13 of which are only found in serpentine strains (rainbow). Other genes are gray. (b) Cluster B contains 10 genes significant at FDR 10% (rainbow); other genes in gray. (c) Cluster C contains 11 genes significant at FDR 10% (rainbow); other genes in gray. Flat arrowheads denote the 3' end of genes.

broader phylogenetic scales these *Mesorhizobium* core and accessory genomes yield congruent topologies, in contrast to the divergent phylogenetic processes acting at core and accessory genomic compartments in *Rhizobium leguminosarum* (Kumar *et al.*, 2015).

Bacterial populations are often weakly structured by geographic distance, particularly in taxa that can disperse via aerial dust or surface water (Martiny et al., 2006; Hanson et al., 2012). We find that both geographic location and soil type explain low but significant amounts of genomic variation within our focal population. Environmental selection appears to be stronger and play a relatively large role in structuring accessory genes compared with core genes, as accessory genes showed greater divergence across soil types than core genes, but equivalent isolation by distance. Given that only a few migrants per generation are sufficient for complete population admixture, our observation of genetic structure across adjacent serpentine and non-serpentine soils points to strong environmental selection, particularly since gene flow, in the present study and other studies, commonly occurs over geographic distances several orders of magnitude higher (Shapiro and Polz, 2014). Our study adds to a growing list of microbial populations that remain cohesive at neutral loci despite large-scale geographic separation (Shapiro and Polz, 2014).

Genetic variants underlying environmental adaptation As phylogenetic and biogeographic evidence indicate that our focal Mesorhizobium population experiences ongoing recombination, we undertook a genome-wide association study to detect genetic variants associated with nickel adaptation (Friesen and von Wettberg, 2010; Chen and Shapiro, 2015). The majority of candidate variants for nickel adaptation are gene content variants in the accessory genome rather than allelic variants in the core genome. Numerous candidate genes have high statistical support and homology to loci that have been experimentally demonstrated to be involved in nickel tolerance, consistent with the perspective that the accessory genome is a reservoir of adaptive genes (Coleman and Chisholm, 2010; Polz et al., 2013), though there could be rare genes associated with Pangenomic perspective on microbial adaptive variation

nickel tolerance we are unable to detect with genome-wide association study.

Nickel efflux systems prevent toxic intracellular nickel concentrations (Macomber and Hausinger, 2011) and are upregulated in response to metal exposure in other mesorhizobia (Maynaud et al., 2013). We find several candidate loci with putative roles in the transport of nickel or other divalent cations—common resistance proteins often underlie adaptation to multiple divalent cations (Macomber and Hausinger, 2011). Candidate 'denovo000014' is homologous to a high-affinity nickel transporter in *Ensifer medicae* and the nickel/cobalt efflux system RcnA. RcnA is a membrane-bound polypeptide that contributes to nickel resistance (Rodrigue et al., 2005; Koch et al., 2006; Iwig et al., 2006) and nickel homeostasis (Macomber and Hausinger, 2011). Candidate 'denovo003248' shares homology with a putative chromate transport protein in *E. meliloti* and chromate transport protein chrA1, a plasmidborne gene that contributes to chromate efflux in metal-tolerant Cupriavidus metallidurans (Nies et al., 1990; Juhnke et al., 2002). Elevated soil chromate may be associated with elevated soil nickel concentrations (Brady et al., 2005), or this transporter could recognize a negatively charged nickel Candidates 'denovo003258' complex. and 'denovo000013' are related genes that share homology with a probable cobalt-zinc-cadmium efflux system protein in Rhzobium etli, as well as cation efflux protein Rv2025c, which encodes a functionally validated cation diffusion facilitator (CDF)family metal exporter in *Mycobacterium tuberculosis* (Campbell et al., 2007). Rv2025c is de-repressed by Ni²⁺ and Co²⁺, is controlled by the high-affinity Ni²⁺/Co²⁺ sensor KmtR and may use Ni²⁺ as a Candidate substrate (Cubillas et al., 2013). 'denovo003460' has homology to an inferred ABCtype dipeptide/oligopeptide/nickel transport system in Methylophaga aminisulfidivorans (Han et al., 2011). Accessory gene candidate 'GI:13475426' is annotated as a nickel-cobalt-cadmium resistance protein in Mesorhizobium huakuii bv. loti and is homologous to NccN, a nickel–cadmium–cobalt resistance protein that contributes to nickel efflux in Alcaligenes xylosoxydans (Schmidt and Schlegel, 1994). Genes in the ncc operon share close homology with those in the cnr operon, a cobalt nickel efflux system integral to nickel tolerance in Bradyrhizo*bium* from serpentine soil (Chaintreuil *et al.*, 2007). Candidate 'denovo003135' homologous to a putative nickel import ATP-binding protein, NikD, in Methlyophaga thiooxydans DMS010 (Han et al., 2011).

Three other candidates are annotated with functions that suggest involvement in symbiosis and/or environmental stress. Candidate 'denovo003250' is homologous to iron superoxide dismutase protein ChrC, which contributes to nickel tolerance in *C. metallidurans* (Juhnke *et al.*, 2002). Superoxide dismutase scavenges superoxides produced during oxidative damage and also confers nickel tolerance in Escherichia coli (Macomber and Hausinger, 2011). Candidate 'denovo003265' is annotated as an opine dehydrogenase (Asano et al., 1989; Dairi and Asano, 1995). Opines, specialized bacterial metabolites produced during symbiosis, have roles in host colonization and communication (Denison, 2000; Savka et al., 2002). As heavy metals can inhibit symbiosis initiation (Mengoni et al., 2010), opines might play a role in symbiotic adaptation to serpentine soils. Finally, we find a well-supported candidate SNP in the succinoglycan transport protein ExoP. The extracellular polysaccharide succinoglycan is involved in symbiosis (Jones *et al.*, 2008) and can also mediate biofilm formation, which could contribute to nickel tolerance (Harrison *et al.*, 2004); extracellular polysaccharide molecules may also bind metal directly and contribute to tolerance (Gadd, 1990).

The evolutionary processes underlying environmental adaptation

The focal *Mesorhizobium* population exhibits environment-specific adaptive variants, yet lacks strong genome-wide differentiation between environments, suggesting that gene flow across environments may maintain genomic cohesion within this population. This is consistent with a population classification of 'stage 2' in Shapiro and Polz's (2014) continuous speciation spectrum model. The best supported adaptive variants are clustered positionally within a 30 Kbp stretch in the Cluster A region in the genomes of all serpentineorigin strains. The $\sim 86 \text{ Kbp}$ Cluster A region contains 32/33 Bonferroni-supported candidates, fully assorts with serpentine soil and contains nearly all of the candidates with annotations that suggest a role in nickel adaptation. However, there is evidence that two additional clusters of candidates supported at the 10% FDR level occur in subsets of the most nickel-tolerant strains, and 105 of the 202 candidate loci supported at the 10% FDR level are not clustered by our metric. The fact that serpentine-origin strains harbor at least one wellsupported cluster of adaptive variants within a pan-genome otherwise mixed with non-serpentine strains by migration and recombination is consistent with at least one gene-specific sweep leading to the prevalence of candidates in Cluster A in nickel-adapted strains (Shapiro and Polz, 2014). Our data also suggest that multiple adaptive regions could act independently to confer nickel tolerance, which could further support additional genespecific sweeps, though annotation-based support for these regions' involvement in nickel adaptation is less strong. Alternatively, historical genomewide sweeps (clonal sweeps) could occur via strong selection in serpentine soils for adaptive variants in the absence of recombination. The resulting widespread clonal genotype could subsequently

Pangenomic perspective on microbial adaptive variation SS Porter et al

diversify by neutral processes, leaving locally adaptive regions under continued selection as remnants of ancient clonal divergence (Shapiro and Polz, 2014). These alternatives could be tested by assessing the relative pattern of polymorphism in candidate regions, and the level of synonymous divergence between habitats would shed light on which scenario is more likely (Shapiro and Polz, 2014).

Our findings support previous work showing that the accessory genome acts as a reservoir that harbors adaptive variation resulting from selection that impacts microbial populations at local ecological scales (Coleman and Chisholm, 2010; Doolittle and Zhaxybayeva, 2010; Polz et al., 2013; Cordero and Polz, 2014). While many of the candidates we identify may be simply linked to adaptive variants, the functional annotation of numerous candidates suggests roles in nickel tolerance. Horizontal gene transfer, by which lineages can acquire genetic material from distantly related lineages, is one process structuring accessory genome content (Polz et al., 2013). Typically, rates of horizontal gene transfer and recombination decline rapidly with sequence divergence between strains of bacteria (Polz et al., 2013), negative epistatic interactions increase with divergence between source lineages (Polz et al., 2013), and most horizontally transferred genes in rhizobia appear to be somewhat deleterious (Epstein *et al.*, 2014) and subject to strong purifying selection (Epstein et al., 2014). However, our findings are consistent with a pattern by which selection maintains horizontally acquired genes shared with phylogenetically distant lineages. Strong, environmentally dependent selection on nickel tolerance could result in an excess of nickel-adaptive loci from distant lineages. Future closed genome sequencing would enable us to locate candidates within the replicon structure, as heavy metal tolerance in rhizobia can be conferred by plasmids (Lakzian et al., 2002, 2007).

Our focal population shows adaptation to highnickel serpentine soil, but does not show the pattern of reciprocal local adaptation found in the larger set of 292 Mesorhizobium strains (Porter and Rice, 2013). In the larger set, strains from high-nickel serpentine soil outperformed those from low-nickel non-serpentine soil in high-nickel media, and non-serpentine strains outperformed serpentine strains in low-nickel media. However, in the subset of strains in the focal population, nonserpentine ecotypes have no fitness advantage over serpentine ecotypes in the absence of nickel. This generalist population may have escaped the cost to metal tolerance observed in the larger, more phylogenetically diverse set of randomly selected environmental mesorhizobia (Porter and Rice, 2013), which could be due to migration alleviating the accumulation of environment-specific deleterious mutations (Kawecki, 1994) and could simultaneously be key to ongoing gene flow that prevents reproductive isolation across soil type boundaries (Shapiro and Polz, 2014). This lack of nonserpentine strain fitness advantage could have alternative explanations, such as a maladaptation load in non-serpentine strains due to recombination with serpentine strains. Future work could use a phylogentically controlled method to investigate how such trade-offs could result in varying patterns of gene flow to influence patterns of diversity (Gudelj *et al.*, 2010).

Conclusion

We observe habitat specialization within an otherwise genomically cohesive population of wild mesorhizobia, rather than finding distinct, specialized bacterial lineages in contrasting soil types. Thus, heterogeneous environments can drive selection maintaining adaptive variants at a small fraction of the genome. Our work proposes candidate genes for nickel adaptation, several of which show homology to already-characterized genetic systems for nickel tolerance, which validates the general approach of ascribing habitat-assorting genomic variation to the processes of ecotypic adaptation.

Conflict of Interest

The authors declare no conflict of interest.

Acknowledgements

This work was funded by an NSF DDIG DEB-0909154 to SSP, NSF DEB-0820846 to SN, NSF DEB-1354878 to MLF and NSF DEB-1355216 to SSP. We thank D Cook, J Eisen and P Taylor and three anonymous reviewers for helpful comments. We thank the Jasper Ridge Biological Preserve, the Donald and Sylvia McLaughlin Natural Reserve, and the Hopland Research and Extension Center for access to field sites.

Data deposition

All sequence data are available under the NCBI BioProject PRJNA171524. The Whole Genome Shotgun sequences have been deposited at DDBJ/EMBL/ GenBank under the accessions AYVK0000000– AYXF00000000, http://www.ncbi.nlm.nih.gov/bioproject/?term = PRJNA171524.

Author contributions

SSP and MLF designed research; SSP, PLC, CAC, JPD and MLF performed research and analyzed data, and SSP and MLF wrote the paper.

References

- Andam CP, Gogarten JP. (2011). Biased gene transfer in microbial evolution. *Nat Rev Microbiol* **9**: 543–555.
- Asano Y, Yamaguchi K, Kondo K. (1989). A New Nad +-dependent opine dehydrogenase from *Arthrobacter sp* strain-1c. *J Bacteriol* **171**: 4466–4471.
- Bailly X, Giuntini E, Sexton MC, Lower RP, Harrison PW, Kumar N *et al.* (2011). Population genomics of *Sinorhizobium medicae* based on low-coverage sequencing of sympatric isolates. *ISME J* **5**: 1722–1734.
- Boucher Y, Cordero OX, Takemura A, Hunt DE, Schliep K, Bapteste E *et al.* (2011). Local mobile gene pools rapidly cross species boundaries to create endemicity within global *Vibrio cholerae* populations. *mBio* 2: e00335–10–e00335–10.
- Brady KU, Kruckeberg AR, Bradshaw HD. (2005). Evolutionary ecology of plant adaptation to serpentine soils. *Annu Rev Ecol Evol Syst* **36**: 243–266.
- Campbell DR, Chapman KE, Waldron KJ, Tottey S, Kendall S, Cavallaro G *et al.* (2007). Mycobacterial cells have dual nickel-cobalt sensors: sequence relationships and metal sites of meta-repsponsive repressors are not congruent. *J Biol Chem* **282**: 32298–32310.
- Chaintreuil C, Rigault F, Moulin L, Jaffre T, Fardoux J, Giraud E *et al.* (2007). Nickel resistance determinants in *Bradyrhizobium* strains from nodules of the endemic New Caledonia legume *Serianthes calycina*. *Appl Environ Microbiol* **73**: 8018–8022.
- Chen PE, Shapiro BJ. (2015). The advent of genome-wide association studies for bacteria. *Curr Opin Microbiol* **25**: 17–24.
- Cohan FM. (2002). What are bacterial species? Annu Rev Microbiol 56: 457–487.
- Cohan FM, Perry EB. (2007). A systematics for discovering the fundamental units of bacterial diversity. *Curr Biol* **17**: R373–R386.
- Coleman ML, Chisholm SW. (2010). Ecosystem-specific selection pressures revealed through comparative population genomics. *Proc Natl Acad Sci* **107**: 18634–18639.
- Conesa A, Gotz S, Garcia-Gomez JM, Terol J, Talon M, Robles M. (2005). Blast2GO: a universal tool for annotation, visualization and analysis in functional genomics research. *Bioinformatics* **21**: 3674–3676.
- Cordero OX, Polz MF. (2014). Explaining microbial genomic diversity in light of evolutionary ecology. *Nat Rev Microbiol* **12**: 263–273.
- Cordero OX, Ventouras L-A, DeLong EF, Polz MF. (2012a). Public good dynamics drive evolution of iron acquisition strategies in natural bacterioplankton populations. *Proc Natl Acad Sci* **109**: 20059–20064.
- Cordero OX, Wildschutte H, Kirkup B, Proehl S, Ngo L, Hussain F *et al.* (2012b). Ecological populations of bacteria act as socially cohesive units of antibiotic production and resistance. *Science* **337**: 1228–1231.
- Cubillas C, Vinuesa P, Tabche ML, Santos AG-DL. (2013). Phylogenomic analysis of cation diffusion facilitator proteins uncovers Ni 2+/Co 2+ transporters. *Metallomics* 5: 1634–1643.
- Dairi T, Asano Y. (1995). Cloning, nucleotide sequencing, and expression of an opine dehydrogenase gene from *Arthrobacter sp strain 1c. Appl Environ Microbiol* **61**: 3169–3171.
- Denef VJ, Kalnejais LH, Mueller RS, Wilmes P, Baker BJ, Thomas BC *et al.* (2010a). Proteogenomic basis for ecological divergence of closely related bacteria in

natural acidophilic microbial communities. *Proc Natl Acad Sci USA* **107**: 2383–2390.

- Denef VJ, Mueller RS, Banfield JF. (2010b). AMD biofilms: using model communities to study microbial evolution and ecological complexity in nature. *ISME J* **4**: 599–610.
- Denison RF. (2000). Legume sanctions and the evolution of symbiotic cooperation by rhizobia. *Am Nat* **156**: 567–576.
- Dixon P. (2003). VEGAN, a package of R functions for community ecology. J Veg Sci 14: 927–930.
- Doolittle WF, Zhaxybayeva Ö. (2010). Metagenomics and the units of biological organization. *Bioscience* **60**: 102–112.
- Dunham JP, Friesen ML. (2013). A cost-effective method for high-throughput construction of Illumina sequencing libraries. *Cold Spring Harbor Protocols* **2013**: 820–834.
- Ellison CE, Hall C, Kowbel D, Welch J, Brem RB, Glass NL et al. (2011). Population genomics and local adaptation in wild isolates of a model microbial eukaryote. *Proc Natl Acad Sci* **108**: 2831–2836.
- Epstein B, Branca A, Mudge J, Bharti AK, Briskine R, Farmer AD *et al.* (2012). Population genomics of the facultatively mutualistic bacteria *Sinorhizobium meliloti* and *S. medicae. PLOS Genet* **8**: e1002868.
- Epstein B, Sadowsky MJ, Tiffin P. (2014). Selection on horizontally transferred and duplicated genes in sinorhizobium (ensifer), the root-nodule symbionts of medicago. *Genome Biol Evol* **6**: 1199–1209.
- Evanno G, Regnaut S, Goudet J. (2005). Detecting the number of clusters of individuals using the software STRUCTURE: a simulation study. *Mol Ecol* **14**: 2611–2620.
- Falcon S, Gentleman R. (2007). Using GOstats to test gene lists for GO term association. *Bioinformatics* 23: 257–258.
- Friesen ML, von Wettberg EJ. (2010). Adapting genomics to study the evolution and ecology of agricultural systems. *Curr Opin Plant Biol* **13**: 119–125.
- Gadd GM. (1990). Heavy metal accumulation by bacteria and other microorganisms. *Experientia* **46**: 834–840.
- Gevers D, Cohan FM, Lawrence JG, Spratt BG, Coenye T, Feil EJ *et al.* (2005). Opinion: re-evaluating prokaryotic species. *Nat Rev Microbiol* **3**: 733–739.
- Giller KE, Witter E, McGrath SP. (2009). Heavy metals and soil microbes. *Soil Biol Biochem* **41**: 2031–2037.
- Gruber N, Galloway JN. (2008). An Earth-system perspective of the global nitrogen cycle. *Nature* **451**: 293–296.
- Gudelj I, Weitz JS, Ferenci T, Horner-Devine MC, Marx CJ, Meyer JR *et al.* (2010). An integrative approach to understanding microbial diversity: from intracellular mechanisms to community structure. *Ecol Lett* **13**: 1073–1084.
- Han GH, Kim W, Chun J, Kim SW. (2011). Draft genome sequence of *Methylophaga aminisulfidivorans* MPT. *J Bacteriol* **193**: 4265–4265.
- Hanson CA, Fuhrman JA, Horner-Devine MC, Martiny JBH.
 (2012). Beyond biogeographic patterns: processes shaping the microbial landscape. *Nat Rev Microbiol* 10: 497–506.
- Harrison JJ, Ceri H, Stremick CA, Turner RJ. (2004). Biofilm susceptibility to metal toxicity. *Environ Microbiol* **6**: 1220–1227.
- Hochberg Y, Benjamini Y. (1990). More powerful procedures for multiple significance testing. *Stat Med* **9**: 811–818.

Huson DH. (2005). Application of phylogenetic networks in evolutionary studies. *Mol Biol Evol* **23**: 254–267.

- Huson DH. (1998). SplitsTree: analyzing and visualizing evolutionary data. *Bioinformatics* **14**: 68–73.
- Iwig JS, Rowe JL, Chivers PT. (2006). Nickel homeostasis in *Escherichia coli*—the rcnR-rcnA efflux pathway and its linkage to NikR function. *Mol Microbiol* **62**: 252–262.
- Jones KM, Sharopova N, Lohar DP, Zhang JQ, Vanden-Bosch KA, Walker GC. (2008). Differential response of the plant *Medicago truncatula* to its symbiont *Sinorhizobium meliloti* or an exopolysaccharidedeficient mutant. *Proc Natl Acad Sci* 105: 704–709.
- Juhnke S, Peitzsch N, Hübener N, Große C, Nies DH. (2002). New genes involved in chromate resistance in *Ralstonia metallidurans* strain CH34. Arch Microbiol 179: 15–25.
- Karberg KA, Olsen GJ, Davis JJ. (2011). Similarity of genes horizontally acquired by *Escherichia coli* and *Salmonella enterica* is evidence of a supraspecies pangenome. *Proc Nat Acad Sci* 108: 20154–20159.
- Kawecki TJ. (1994). Accumulation of deleterious mutations and the evolutionary cost of being a generalist. *Am Nat* **144**: 833–838.
- Kettler GC, Martiny AC, Huang K, Zucker J, Coleman ML, Rodrigue S *et al.* (2007). Patterns and implications of gene gain and loss in the evolution of *Prochlorococcus*. *PLoS Genet* 3: 2515–2528.
- Koch D, Nies DH, Grass G. (2006). The RcnRA (YohLM) system of *Escherichia coli*: A connection between nickel, cobalt and iron homeostasis. *Biometals* 20: 759–771.
- Konstantinidis KT, Tiedje JM. (2005). Genomic insights that advance the species definition for prokaryotes. *Proc Natl Acad Sci USA* **102**: 2567–2572.
- Kumar N, Lad G, Giuntini E, Kaye ME, Udomwong P, Shamsani NJ et al. (2015). Bacterial genospecies that are not ecologically coherent: population genomics of *Rhizobium leguminosarum*. Open Biol 5: 140133–140133.
- Kuo CH, Ochman H. (2009). The fate of new bacterial genes. *Fems Microbiol Rev* **33**: 38–43.
- Lakzian A, Murphy P, Giller KE. (2007). Transfer and loss of naturally occurring plasmids among isolates of *Rhizobium leguminosarum bv. viciae* in heavy metal contaminated soils. *Soil Biol Biochem* **39**: 1066–1077.
- Lakzian A, Murphy P, Turner A, Beynon JL, Giller KE. (2002). *Rhizobium leguminosarum bv. viciae* populations in soils with increasing heavy metal contamination: abundance, plasmid profiles, diversity and metal tolerance. *Soil Biol Biochem* 34: 519–529.
- Lapierre P, Gogarten JP. (2009). Estimating the size of the bacterial pan-genome. *Trends Genet* **25**: 107–110.
- Larkin MA, Blackshields G, Brown NP, Chenna R, McGettigan PA, McWilliam H *et al.* (2007). Clustal W and clustal X version 2.0. *Bioinformatics* **23**: 2947–2948.
- Macomber L, Hausinger RP. (2011). Mechanisms of nickel toxicity in microorganisms. *Metallomics* **3**: 1153–1162.
- Martiny JBH, Bohannan BJM, Brown JH, Colwell RK, Fuhrman JA, Green JL *et al.* (2006). Microbial biogeography: putting microorganisms on the map. *Nat Rev Microbiol* 4: 102–112.
- Maynaud G, Brunel B, Mornico D, Durot M, Severac D, Dubois E et al. (2013). Genome-wide transcriptional responses of two metal-tolerant symbiotic Mesorhizobium isolates to zinc and cadmium exposure. BMC Genomics 14: 292.

- McNeilly T. (1968). Evolution in closely adjacent plant populations 3: Agrostis tenuison on a small copper mine. Heredity **23**: 99.
- Mengoni A, Schat H, Vangronsveld J. (2010). Plants as extreme environments? Ni-resistant bacteria and Nihyperaccumulators of serpentine flora. *Plant Soil* **331**: 5–16.
- Navarro C, Wu LF, Mandrand-Berthelot MA. (1993). The nik operon of Escherichia coli encodes a periplasmic binding-protein-dependent transport system for nickel. *Mol Microbiol* **9**: 1181–1191.
- Nies A, Nies DH, Silver S. (1990). Nucleotide sequence and expression of a plasmid-encoded chromate resistance determinant from *Alcaligenes eutrophus*. *J Biol Chem* **265**: 5648–5653.
- Oldroyd GED, Harrison MJ, Paszkowski U. (2009). Reprogramming plant cells for endosymbiosis. *Science* **324**: 753–754.
- Polz MF, Alm EJ, Hanage WP. (2013). Horizontal gene transfer and the evolution of bacterial and archaeal population structure. *Trends Genet* **29**: 170–175.
- Porter SS, Rice KJ. (2013). Trade-offs, spatial heterogeneity, and the maintenance of microbial diversity. *Evolution* **67**: 599–608.
- Pritchard JK, Stephens M, Donnelly P. (2000). Inference of population structure using multilocus genotype data. *Genetics* **155**: 945–959.
- Reno ML, Held NL, Fields CJ, Burke PV, Whitaker RJ. (2009). Biogeography of the *Sulfolobus islandicus* pan-genome. *Proc Natl Acad Sci* **106**: 8605–8610.
- Rodrigue A, Effantin G, Mandrand-Berthelot MA. (2005). Identification of rcnA (yohM), a nickel and cobalt resistance gene in *Escherichia coli*. J Bacteriol **187**: 2912–2916.
- Rosen MJ, Davison M, Bhaya D, Fisher DS. (2015). Finescale diversity and extensive recombination in a quasisexual bacterial population occupying a broad niche. *Science* **348**: 1019–1023.
- Sa-Pereira P, Rodrigues M, Simoes F, Domingues L, Castro IVE. (2009). Bacterial activity in heavy metals polluted soils: metal efflux systems in native rhizobial strains. *Geomicrobiol J* 26: 281–288.
- Savka MA, Dessaux Y, Oger P, Rossbach S. (2002). Engineering bacterial competitiveness and persistence in the phytosphere. *Mol Plant Microbe Interact* **15**: 866–874.
- Schmidt T, Schlegel HG. (1994). Combined nickel-cobaltcadmium resistance encoded by the *ncc* locus of *Alcaligenes xylosoxidans* 31A. *J Bacteriol* **176**: 7045–7054.
- Shapiro BJ, David LA, Friedman J, Alm EJ. (2009). Looking for Darwin's footprints in the microbial world. *Trends Microbiol* **17**: 196–204.
- Shapiro BJ, Friedman J, Cordero OX, Preheim SP, Timberlake SC, Szabo G *et al.* (2012). Population genomics of early events in the ecological differentiation of bacteria. *Science* **336**: 48–51.
- Shapiro BJ, Polz MF. (2014). Ordering microbial diversity into ecologically and genetically cohesive units. *Trends Microbiol* **22**: 235–247.
- Smillie CS, Smith MB, Friedman J, Cordero OX, David LA, Alm EJ. (2011). Ecology drives a global network of gene exchange connecting the human microbiome. *Nature* **480**: 241–244.
- Sprent JI. (2007). Evolving ideas of legume evolution and diversity: a taxonomic perspective on the occurrence of nodulation. *New Phytol* **174**: 11–25.

- Stapley J, Reger J, Feulner PGD, Smadja C, Galindo J, Ekblom R et al. (2010). Adaptation genomics: the next generation. Trends Ecol Evol 25: 705–712.
- Tritt A, Eisen JA, Facciotti MT, Darling AE. (2012). An integrated pipeline for de novo assembly of microbial genomes. *PLoS One* 7: e42304.
- Turner TL, Bourne EC, Wettberg Von EJ, Hu TT, Nuzhdin SV. (2010). Population resequencing reveals local adaptation of *Arabidopsis lyrata* to serpentine soils. *Nat Genet* **42**: U260–U42.
- UniProt Consortium. (2015). UniProt: a hub for protein information. *Nucleic Acids Res* **43**: D204–D212.
- Zaneveld JRR, Parfrey LW, Van Treuren W, Lozupone C, Clemente JC, Knights D *et al.* (2011). Combined phylogenetic and genomic approaches for the highthroughput study of microbial habitat adaptation. *Trends Microbiol* **19**: 472–482.

- Zhang Z, Li J, Zhao X-Q, Wang J, Wong GK-S Yu J. (2006). KaKs_Calculator: calculating Ka and Ks through model selection and model averaging. *Genomics Proteomics Bioinformatics* **4**: 259–263.
- This work is licensed under a Creative Commons Attribution 4.0 International License. The images or other third party material in this article are included in the article's Creative Commons license, unless indicated otherwise in the credit line; if the material is not included under the Creative Commons license, users will need to obtain permission from the license holder to reproduce the material. To view a copy of this license, visit http:// creativecommons.org/licenses/by/4.0/

Supplementary Information accompanies this paper on The ISME Journal website (http://www.nature.com/ismej)