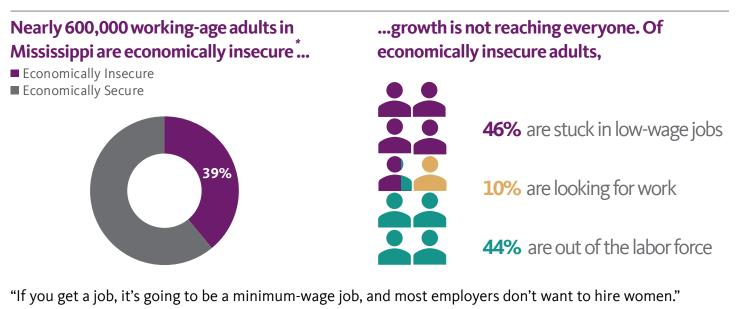


# **Employment Equity: The Path to a More Competitive Mississippi**

Mississippi's future competitiveness depends on the participation and inclusion of all of our residents, especially those who are locked out of the economy. Employment equity—when everyone who wants to work has a good job that pays family-supporting wages—is the path forward. By addressing lingering societal barriers to full economic inclusion and connecting more Mississippians to career pathways, we can reduce economic insecurity, meet employers' needs for talent, and bolster economic growth, building a prosperous Mississippi for all.



- ERICA, BILOXI FOCUS GROUP

Mississippi would be stronger with employment equity. With full employment for all,\*\* Mississippi could have seen...



This translates to 69 percent of what the state spent on K-12 education in 2016.

170,852

more people connected to work


47,376

fewer people in poverty

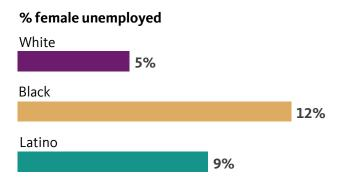


in additional tax revenue

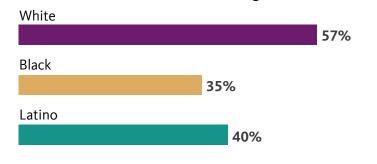
## GDP growth with full employment would be felt across the state



### **Employment equity means closing racial and gender gaps in unemployment and wages**



#### % of full-time female workers earning at least \$15/hour



### What's holding Mississippians back?

- limited childcare and transportation options
- skills and gender bias in the labor market
- criminal background checks

"If you're a woman, and you have a felony it's a character flaw, but for a man its seen as being young, or a mistake. Especially in the construction and trades."

- DARLA, BILOXI FOCUS GROUP

The way forward: Employment equity. 1) Expand access to quality and affordable childcare through increased funding for the Child Care Payments Program and local revenue sources. 2) Couple childcare with nontraditional workforce training for mothers in industries like advanced manufacturing, construction, and shipbuilding. 3) Close the gender wage gap by enacting equal pay legislation. Data analysis from the National Equity Atlas, a partnership between \*Economic insecurity is defined as living below 200 percent of the federal poverty level. Working age defined as ages 25 to 64. PolicyLink and the USC Program for Environmental and Regional Equity (PERE). For details on our methodology, visit <u>http://plcylk.org/2ApazHr</u>. \*\*Full employment for all is defined as unemployment of no more than 4 Note: female unemployment rates based on 2016 data while all other data

based on a 2012-2016 average. For the full report:

www.nationalequityatlas.org/reports/reports-analyses

©2018 PolicyLink. All rights reserved.

percent and minimum labor force participation rates of at least 71 percent for men and 57 percent for women across all race/ethnic groups, with all benchmarks adjusted to account for the different age structures of each demographic group.